## UNDERGRADUATE ENROLLMENT

Data Analysis and Statistics Unit

2022

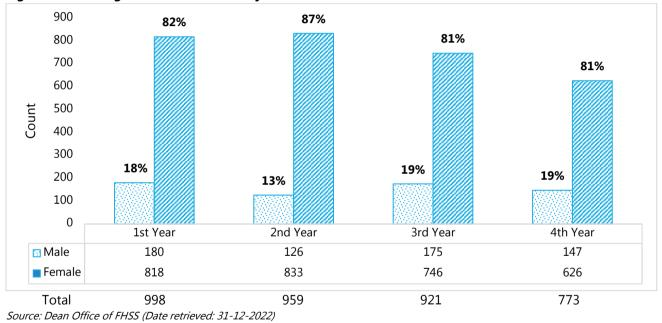


Figure 2.1: Undergraduate Enrollment by Gender - 2022

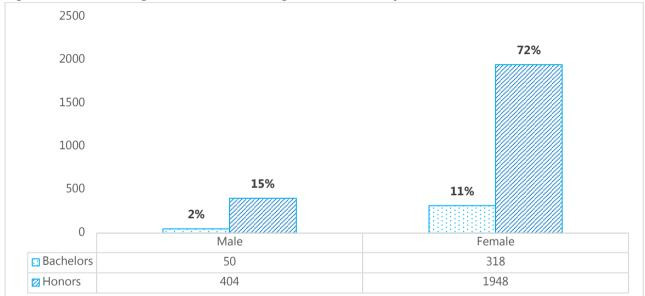
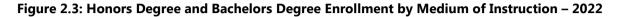
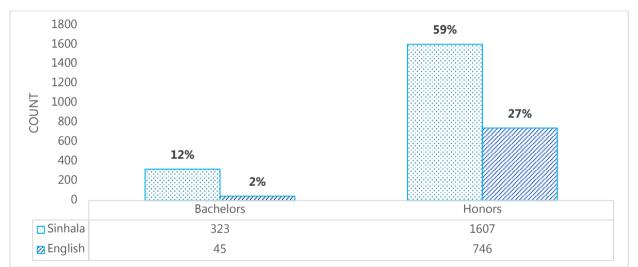


Figure 2.2: Honors Degree and Bachelors Degree Enrollment by Gender – 2022

*Source: Dean Office of FHSS (Date retrieved: 31-12-2022)* 





Source: Dean Office of FHSS (Date retrieved: 31-12-2022)

Note: Count of honors degree enrollment includes first year undergraduates who enrolled through the direct window.

	Hon	or	Total	Bach	elor	Total
Academic Year	Male (%)	Female (%)	(%)	Male (%)	Female (%)	(%)
2020 / 2021 (1 <sup>st</sup> Year) <sup>a</sup>	06 (09)	61 (91)	67 (100)	-	-	-
2019 / 2020 (2 <sup>nd</sup> Year)	97 (13)	637 (87)	734 (100)	29 (13)	196 (87)	225 (100)
2018 / 2019 (3 <sup>rd</sup> Year)	154 (20)	624 (80)	778 (100)	21 (15)	122 (85)	143 (100)
2017 / 2018 (4 <sup>th</sup> Year)	147 (19)	626 (81)	773 (100)	-	-	-
Total	404 (17)	1948 (83)	2352 (100)	50 (14)	318 (86)	368 (100)

## Table 2.1: Degree Enrollment by Academic Year & Gender - 2022

*Source: Dean Office of FHSS (Date retrieved: 31-12-2022)* 

<sup>a</sup> Except for direct window enrollment, FHSS does not separate first-year enrollment as bachelors and honors.

Academic Year	Но	nor	Total	Bach	elor	Total
Academic fear	English (%)	Sinhala (%)	(%)	English (%)	Sinhala (%)	(%)
2020 / 2021 (1 <sup>st</sup> Year) <sup>a</sup>	67 (100)	-	67 (100)	-	-	-
2019 / 2020 (2 <sup>nd</sup> Year)	233 (32)	501 (68)	734 (100)	24 (11)	201 (89)	225 (100)
2018 / 2019 (3 <sup>rd</sup> Year)	225 (29)	553 (71)	778 (100)	21 (15)	122 (85)	143 (100)
2017 / 2018 (4 <sup>th</sup> Year)	220 (28)	553 (72)	773 (100)	-	-	-
Total	745 (32)	1607 (68)	2352 (100)	45 (12)	323 (88)	368 (100)

## Table 2.2: Degree Enrollment by Academic Year & Medium of Instruction - 2022

*Source: Dean Office of FHSS (Date retrieved: 31-12-2022)* 

<sup>a</sup> Except for direct window enrollment, FHSS does not separate first-year enrollment as bachelors and honors.

Degree Program	1 <sup>st</sup> Y	ear	2 <sup>nd</sup> Yea	r	3rd Ye	ear	4 <sup>th</sup> \	Year	Grand
	F	Total	F	Total	F	Total	F	Total	Total
BA Honors in Anthropology	-	-	41 (87)	47 (100)	53 (93)	57 (100)	37 (84)	44 (100)	148
BA Honors in Criminology & Criminal Justice	-	-	42 (75)	56 (100)	37 (76)	49 (100)	61 (73)	83 (100)	188
BA Honors in Economics	-	-	62 (91)	68 (100)	52 (88)	59 (100)	56 (88)	64 (100)	191
BA Honors in English	-	-	07 (100)	07 (100)	07 (100)	07 (100)	05 (100)	05 (100)	19
BA Honors in Teaching English as a Second language	21 (100)	21 (100)	10 (91)	11 (100)	07 (100)	07 (100)	15 (88)	17 (100)	56
BA Honors in Geography	-	-	77 (96)	80 (100)	64 (84)	76 (100)	65 (87)	75 (100)	231

## Table 2.3: Undergraduate Enrollment for Honors Degree by Year & Gender - 2022

Degree Program	<b>1</b> <sup>st</sup>	Year	2 <sup>nd</sup>	Year	3 <sup>rd</sup> \	Year	4 <sup>th</sup> '	Year	Grand Total
	F	Total	F	Total	F	Total	F	Total	Granu Totai
BSc Honors in Geo-Spatial Technology	-	-	41 (82)	50 (100)	42 (81)	52 (100)	-	-	102
BA Honors in Archaeology	-	-	18 (86)	21 (100)	14 (67)	21 (100)	19 (86)	22 (100)	64
BA Honors in History	-	-	41 (95)	43 (100)	23 (85)	27 (100)	30 (91)	33 (100)	103
BSc Honors in Information Technology	-	-	20 (87)	23 (100)	22 (81)	27 (100)	18 (69)	26 (100)	76
BA Honors in Dance & Cultural Studies	-	-	17 (94)	18 (100)	18 (90)	20 (100)	14 (82)	17 (100)	55
BA Honors in Hindi	-	-	06 (100)	06 (100)	07 (100)	07 (100)	12 (100)	12 (100)	25
BA Honors in Sanskrit	-	-	-	08 (100)	-	14 (100)	-	14 (100)	36
Continue to next page.									

Degree Program	1 <sup>st</sup> )	Year	2 <sup>nd</sup> )	Year	3 <sup>rd</sup> )	Year	4 <sup>th</sup> )	Year	Grand Total
	F	Total	F	Total	F	Total	F	Total	Grand Total
BA Honors in Music	-	-	09 (82)	11 (100)	10 (71)	14 (100)	24 (96)	25 (100)	50
BA Honors in Pali	-	-	-	02 (100)	-	18 (100)	-	11 (100)	31
BA Honors in Buddhist Civilization	-	-	26 (74)	35 (100)	27 (87)	31 (100)	28 (90)	31 (100)	97
BA Honors in Buddhist Heritage & Tourism	-	-	08 (73)	11 (100)	11 (85)	13 (100)	-	-	24
BA Honors in Buddhist Philosophy	-	-	02 (67)	03 (100)	-	18 (100)	01 (06)	18 (100)	39
BA Honors in Philosophy	-	-	16 (100)	16 (100)	08 (89)	09 (100)	70 (91)	77 (100)	102
BA Honors in Psychology	-	-	58 (88)	66 (100)	55 (98)	56 (100)	-	-	122
Continue to next page.									

Degree Program	<b>1</b> <sup>st</sup>	Year	2 <sup>nd</sup> )	Year	3 <sup>rd</sup>	Year	4 <sup>th</sup> '	Year	Grand Total
	F	Total	F	Total	F	Total	F	Total	Granu Totai
BA Honors in Political Science	_	_	28	35	28	37	27	34	106
DA Honors in Folitical Science	_	_	(80)	(100)	(76)	(100)	(79)	(100)	100
BA Honors in Mass	_	_	24	26	28	30	22	22	78
Communication	-	-	(92)	(100)	(93)	(100)	(100)	(100)	78
BA Honors in Sinhala			25	28	37	39	29	34	101
BA HOHOIS III SIIIIlala	-	-	(89)	(100)	(95)	(100)	(85)	(100)	101
BA Honors in Sociology			43	46	46	57	44	55	158
BA Honors in Sociology	-	-	(93)	(100)	(81)	(100)	(80)	(100)	150
BA Honors in Social Statistics			03	03	08	10	03	03	16
BA HOHOIS III SOCIAI Statistics	-	-	(100)	(100)	(80)	(100)	(100)	(100)	10
BA Honors in Business Statistics			13	14	20	23	46	51	88
BA HOHOIS III BUSILIESS STATISTICS	-	-	(93)	(100)	(87)	(100)	(90)	(100)	00
BA Honors in Information	40	46							46
Technology	(87)	(100)	-	-	-	-	-	-	40
Total	61	67	637	734	624	778	626	773 2	2252
Total	(91)	(100)	(87)	(100)	(80)	(100)	(81)	(100)	2352

*Source: Dean Office of FHSS (Date retrieved: 31-12-2022)* 

Degree Program	<b>1</b> <sup>st</sup>	Year	2 <sup>nd</sup> }	'ear	3 <sup>rd</sup> Y	ear	4 <sup>th</sup> \	Year	Grand
Degree Program	SM	Total	SM	Total	SM	Total	SM	Total	Total
BA Honors in Anthropology	-	-	39	47	43	57	32	44	148
			(83)	(100)	(75)	(100)	(73)	(100)	
BA Honors in Criminology &	_	_	38	56	46	49	61	83	188
Criminal Justice			(68)	(100)	(94)	(100)	(73)	(100)	100
BA Honors in Economics			45	68	33	59	44	64	191
BA HOHOIS III ECOHOITIICS	-	-	(66)	(100)	(56)	(100)	(69)	(100)	191
DA Lloners in English				07		07		05	10
BA Honors in English	-	-	-	(100)	-	(100)	-	(100)	19
BA Honors in Teaching English		21		11		07		17	50
as a Second language	-	(100)	-	(100)	-	(100)	-	(100)	56
BA Honors in Geography			53	80	55	76	57	75	231
BA Honors in Geography	-	-	(66)	(100)	(72)	(100)	(76)	(100)	231
BSc Honors in Geo-Spatial				50		52			100
Technology	-	-	-	(100)	-	(100)	-	-	102

## Table 2.4: Undergraduate Enrollment for Honors Degree by Year & Medium of Instruction - 2022

Dogroo Program	<b>1</b> <sup>st</sup>	Year	2 <sup>nd</sup> \	'ear	3 <sup>rd</sup> Y	'ear	4 <sup>th</sup> \	fear	Grand
Degree Program	SM	Total	SM	Total	SM	Total	SM	Total	Total
BA Honors in Archaeology	_		21	21	21	21	22	22	64
BA Honors in Archaeology	-	-	(100)	(100)	(100)	(100)	(100)	(100)	04
BA Honors in History			43	43	27	27	29	33	103
BA HUHUIS III HISTOLY	-	-	(100)	(100)	(100)	(100)	(88)	(100)	103
BSc Honors in Information				23		27		26	76
Technology	-	-	-	(100)	-	(100)	-	(100)	76
BA Honors in Dance & Cultural			14	18	20	20	17	17	55
Studies	-	-	(78)	(100)	(100)	(100)	(100)	(100)	22
DA Lleners in Llindi			03	06	07	07	12	12	25
BA Honors in Hindi	-	-	(50)	(100)	(100)	(100)	(100)	(100)	25
			08	08	13	14	07	14	26
BA Honors in Sanskrit	-	-	(100)	(100)	(93)	(100)	(50)	(100)	36
			11	11	14	14	22	25	50
BA Honors in Music	-	-	(100)	(100)	(100)	(100)	(88)	(100)	50

	<b>1</b> st	Year	2 <sup>nd</sup> }	'ear	3rd Y	'ear	4 <sup>th</sup> \	<b>fear</b>	Grand
Degree Program	SM	Total	SM	Total	SM	Total	SM	Total	Total
BA Honors in Pali	-	-	02	02	16	18	03	11	31
			(100)	(100)	(89)	(100)	(27)	(100)	
BA Honors in Buddhist	-	_	33	35	30	31	31	31	97
Civilization			(94)	(100)	(97)	(100)	(100)	(100)	
BA Honors in Buddhist Heritage	_	_	_	11	_	13	_	_	24
& Tourism				(100)		(100)			24
BA Honors in Buddhist			03	03	14	18	16	18	39
Philosophy	-	-	(100)	(100)	(78)	(100)	(89)	(100)	39
PA Llanava in Dhilaaanhu			10	16	07	09	59	77	102
BA Honors in Philosophy	-	-	(63)	(100)	(78)	(100)	(77)	(100)	102
			44	66	44	56			
BA Honors in Psychology	-	-	(67)	(100)	(79)	(100)	-	-	122
			27	35	30	37	25	34	
BA Honors in Political Science	-	-	(77)	(100)	(81)	(100)	(74)	(100)	106

	<b>1</b> <sup>st</sup>	Year	2 <sup>nd</sup> \	'ear	3 <sup>rd</sup> Y	'ear	4 <sup>th</sup> \	<b>f</b> ear	Grand
Degree Program	SM	Total	SM	Total	SM	Total	SM	Total	Total
BA Honors in Mass			26	26	30	30	22	22	78
Communication	-	-	(100)	(100)	(100)	(100)	(100)	(100)	70
BA Honors in Sinhala	_	_	28	28	39	39	34	34	101
	_	_	(100)	(100)	(100)	(100)	(100)	(100)	101
BA Honors in Sociology	_	_	44	46	50	57	48	55	158
BA Honors in Sociology	-	_	(96)	(100)	(88)	(100)	(87)	(100)	130
BA Honors in Social Statistics	_	_	03	03	05	10	_	03	16
BA HOHOIS III SOCIAI Statistics	-	-	(100)	(100)	(50)	(100)	-	(100)	10
BA Honors in Business Statistics			06	14	09	23	12	51	88
BA HOHOIS III BUSINESS Statistics	-	-	(43)	(100)	(39)	(100)	(24)	(100)	00
BA Honors in Information		46							46
Technology	-	(100)	-	-	-	-	-	-	46
Total		67	501	734	553	778	553	773	2252
Total	-	(100)	(68)	(100)	(71)	(100)	(72)	(100)	2352

Source: Dean Office of FHSS (Date retrieved: 31-12-2022)

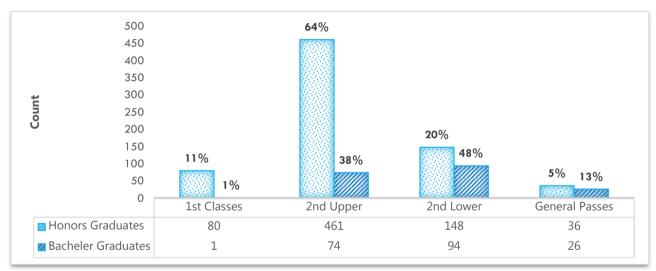
Note: FHSS only offers instruction in Sinhala and English.

# **GRADUATE OUTPUT**

Data Analysis and Statistics Unit

2022

Figure 3.1: Academic Achievements Level of Immediate Graduates - 2022



Source: Dean Office of FHSS (Date retrieved: 31-12-2022)

Note: Repeat students are also included in total passes.

Degree Program	1 <sup>st</sup> Class (%)	2 <sup>nd</sup> Upper (%)	2 <sup>nd</sup> Lower (%)	General Pass (%)	Total Graduates
BA Honors in Criminology & Criminal	01	36	09		46
Justice	(02)	(78)	(20)	-	(100)
BA Honors in Economics	03	33	13	05	54
BA Honors in Economics	(06)	(61)	(24)	(09)	(100)
DA(Llonova) in English		02	08		10
BA(Honors) in English	-	(20)	(80)	-	(100)
BA Honors in Teaching English as a		02		01	03
Second language	-	(67)	-	(33)	(100)
	03	42	27	07	79
BA Honors in Geography	(04)	(53)	(34)	(09)	(100)
	01	11	06	03	21
BA Honors in Archaeology	(05)	(52)	(29)	(14)	(100)
				Continu	a to payt page

## Table 3.1: Honors Graduate Output by Academic Achievements - 2022

Degree Program	1 <sup>st</sup> Class (%)	2 <sup>nd</sup> Upper (%)	2 <sup>nd</sup> Lower (%)	General Pass (%)	Total Graduates
BA Honors in History	-	14 (37)	23 (61)	01 (02)	38 (100)
BA Honors in Music	06 (60)	03 (30)	01 (10)	-	10 (100)
BA Honors in Dance	04 (29)	08 (57)	02 (14)	-	14 (100)
BA Honors in Sanskrit	01 (08)	09 (75)	02 (17)	-	12 (100)
BA Honors in Hindi	04 (36)	07 (64)	-	-	11 (100)
BA Honors in Pali	-	05 (63)	01 (12)	02 (25)	08 (100)
BA Honors in Buddhist Civilization	08 (19)	30 (70)	05 (11)	-	43 (100)

	1 <sup>st</sup> Class	2 <sup>nd</sup> Upper	2 <sup>nd</sup> Lower	<b>General Pass</b>	Total
Degree Program	(%)	(%)	(%)	(%)	Graduates
BA Honors in Buddhist Philosophy	01	09	02	04	16
	(6)	(56)	(13)	(25)	(100)
BA Honors in Philosophy & Psychology	18	63	02		83
	(22)	(76)	(02)	-	(100)
BA Honors in Political Science	08	40	09	03	60
	(13)	(67)	(15)	(05)	(100)
BA Honors in Sinhala	03	32	02		37
	(08)	(87)	(05)	-	(100)
BA Honors in Mass Communication	02	24	04		30
	(07)	(80)	(13)	-	(100)
BA Honors in Sociology	05	39	14		58
	(9)	(67)	(24)	-	(100)
BA Honors in Anthropology	06	26	03	01	36
	(17)	(72)	(08)	(03)	(100)
Continue to next page					

Degree Program	1 <sup>st</sup> Class	2 <sup>nd</sup> Upper	2 <sup>nd</sup> Lower	General Pass	Total
	(%)	(%)	(%)	(%)	Graduates
BA Honors in Social Statistics	01	03	03	03	10
	(10)	(30)	(30)	(30)	(100)
BA Honors in Business Statistics	05	18	09	06	38
	(13)	(47)	(24)	(16)	(100)
BSc Honors in Information Technology	-	05 (63)	03 (37)	-	08 (100)
Total	80	461	148	36	725
	(11)	(64)	(20)	(05)	(100)

Source: Dean Office of FHSS (Date retrieved: 31-12-2022)

Degree Program	Total of Pass Students (%)	Hold (%)	Fail (%)	Total Students (%)
Honors	725 (98)	-	15 (02)	740 (100)
Bachelors	195	02	32	229
	(85)	(01)	(14)	(100)
Total	920	02	47	969
	(95)	(0.2)	(4.8)	(100)

#### Table 3.2: Immediate Graduation-related Statistics - 2022

*Source: Dean Office of FHSS (Date retrieved: 31-12-2022)*